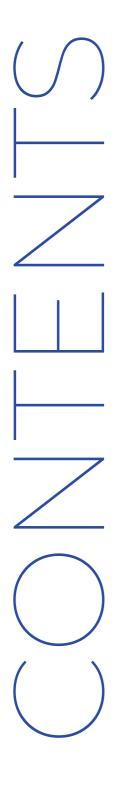
SWPBS



SCHOOL WIDE POSITIVE BEHAVIOUR SUPPORT HANDBOOK

Table of Contents



01.

What is SWPBS?

02

What are our Universal Supports?

03

What are our expected behaviours?

04

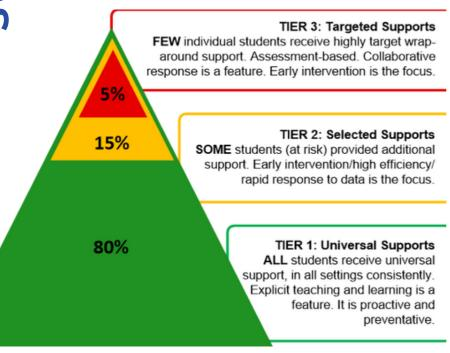
How do we acknowledge positive behaviours?

1. WHAT IS SWPBS?

School-wide Positive Behaviour Support (SWPBS) is an **evidence-based framework** that brings together school communities to develop **positive**, **safe**, **supportive learning cultures**.

When SWPBS is implemented well, teachers and students benefit from:

- increased respectful and positive behaviour
- increased time focused on instruction
- · improved social-emotional well-being
- positive and respectful relationships among students and staff.
- a **predictable learning environment** with improved perceptions of safety and **increased attendance**



SWPBS uses a <u>tiered</u> <u>intervention framework</u> that invests in:

- Universal (tier 1): supports for all students, staff and settings
- Selected Supports (tier 2): additional specialised group systems for students with at-risk behaviour
- Targeted Supports (tier 3):
 specialised, individualised
 systems for students with
 high-risk behaviour,
 provided in addition to
 primary and secondary
 prevention.

2. HOW DO WE PROVIDE <u>TIER 1</u> <u>UNIVERSAL</u> SUPPORTS FOR OUR STUDENTS?

At VUSC, we use a range of **strategies** and **practices** that collectively **support** the **majority** of students to behave in a **positive** way and which **prevent** the likelihood of **negative behaviours** occuring in the first place.

PREVENTATIVE AND PROACTIVE STRATEGIES

Curriculum:

- Structuring of lessons using the LIFT format.
- Use of HITS
- Engaging, relevant, content appropriate to student level

Positive Environment

- 6:1 Positive
 Comment Ratio
- Seating Charts
- Greeting student at the door
- Active Supervision
- You've Been Spotted Cards
- Commendations
- Building Relationships

Expected Behaviours

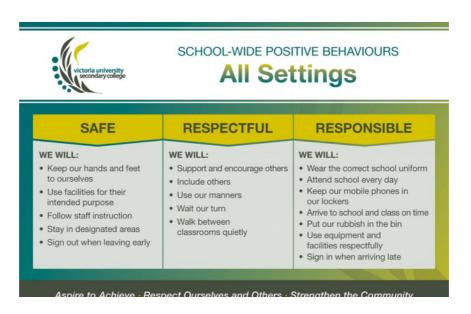
- Matrix of Expected Behaviours taught.
- Classroom routines and procedures established and taught.
- Follow behavioural response flowcharts to address negative behaviours

3. WHAT ARE OUR EXPECTED BEHAVIOURS?

At VUSC, students are taught to behave in a way that is **safe**, **respectful** and **responsible** across all settings.

The School wide PBS **matrices** remind students to be safe, respectful and responsible and are detailed in both their student planner and in posters displayed around the school.

Students are explicitly taught and reminded about the **school wide expected behaviours** in **Home-group** as well as the expected behaviours in the **classroom** by their **teachers**.



MUSIC Expected Behaviours							
Т	SAFE			RESPECTFUL		RESPONSIBLE	
:	Play your instrument at a safe dynamic Keep cases and leads out of walkways Store instruments and music in their allocated space		Only touch your own instrument. Play your instrument only when instructed Reset the rehearsal space Keep music sheets organized neatly in a folder			Bring your music diary to every lesson Bring your instrument to every lesson Practice your instrument at home Know your part Fix or report anything that needs repairing Write on sheet music with a 2B pencil. Wear the correct school uniform	
	Classroom Routines and Procedures						
	Start of the lesson	Getting Ready to Play		Explicit Instruction	Pack-Up Routine		End of lesson
:	Enter the room quietly. Read just-right reading book.	Move chairs into playing arrangement Wait for instrument to be handed out Keep instrument on lap until instructed to play.		Instruments down and in lap when teacher is giving instructions. Record information in Music Diary.	Stop playing once instructed to begin pack-up. Clean instrument. Place the instrument in allocated Year Level Area		Put Music Folders in allocated spots. Line up at the door

4. HOW DO WE ACKNOWLEDGE POSITIVE BEHAVIOURS?


YOU'VE BEEN SPOTTED CARDS

At VUSC, we use 'You've Been Spotted Cards' to acknowledge when students demonstrate behaviours that are safe, respectful or responsible.

We use these cards in both **classroom** and **non-classroom settings** in order to teach and reinforce the behaviours we wish to see in these settings.

These cards are placed into a weekly raffle where students can win a range of prizes.





You've Been Spotted Cards

COMMENDATIONS

At VUSC, we also award **commendations** to students who display behaviour that goes above and beyond what is expected.

Commendations allow us to acknowledge students who are demonstrating our school values:

- Aspire to Achieve
- Strengthen the Community
- Respect Ourselves and Others